

# Alfa Laval GJ PF

# Rotary jet head for high-impact tank cleaning for industrial application

#### Introduction

The Alfa Laval GJ PF is a rotary jet head tank cleaning machine for industrial environments. Designed to clean tanks with capacities from 15-150 m³ it combines pressure and flow to create high-impact cleaning jets that rotate in a repeatable and reliable 360-degree cleaning pattern.

The Alfa Laval GJ PF minimizes the consumption of water and cleaning media. The gear train, which uses food-grade lubricants, reduces the risk of particle damage to the machine during operation. Easy to customize to meet customer requirements, it allows companies to spend less time cleaning and more time producing

#### Applications

The Alfa Laval GJ PF is designed for the removal of the toughest residues from industrial tanks across a broad range of industries, such as the home care, chemical, pulp and paper, ethanol, starch, and oil industries.

#### Benefits

- 60% faster cleaning = more time for production
- Saves up to 70% of your cleaning cost
- Eliminates the need for confined space entry for manual tank cleaning
- High-impact cleaning in a 360° repeatable cleaning pattern
- · Cleaning process can be validated using Alfa Laval Rotacheck
- Slim design makes it possible to insert through small tank inlet openings

#### Standard design

The choice of nozzle diameters can optimize jet impact length and flow rate at the desired pressure.

Alfa Laval offers a wide range of tank cleaning machines suitable for different duties and industries.

An alternative that offers performance similar to the Alfa Laval GJ PF is the Alfa Laval MultiJet 25. The MultiJet 25 is ideal for applications that require 2.1. material certification and/or ATEX certification.

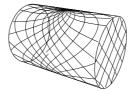
#### Working principle

The high-impact jet stream from the Alfa Laval GJ PF rotary jet head covers the entire surface of the tank interior in a successively denser pattern. This achieves a powerful mechanical impact with a low volume of water and cleaning media.

The flow of the cleaning fluid makes the nozzles perform a geared rotation around the vertical and horizontal axes. In the first cycle, the nozzles lay out a course pattern on the tank surface. The subsequent cycles gradually make the pattern denser until at full cleaning pattern is reached. Once the full cleaning pattern is reached, the machine will start over again and continue to perform the next full cleaning pattern.



# Cleaning Pattern





First Cycle

Full Pattern

The above drawings show the cleaning pattern achieved on a cylindrical horizontal vessel. The difference between the first cycle and the full pattern represents the number of additional cycles available to increase the density of the cleaning.

#### TECHNICAL DATA

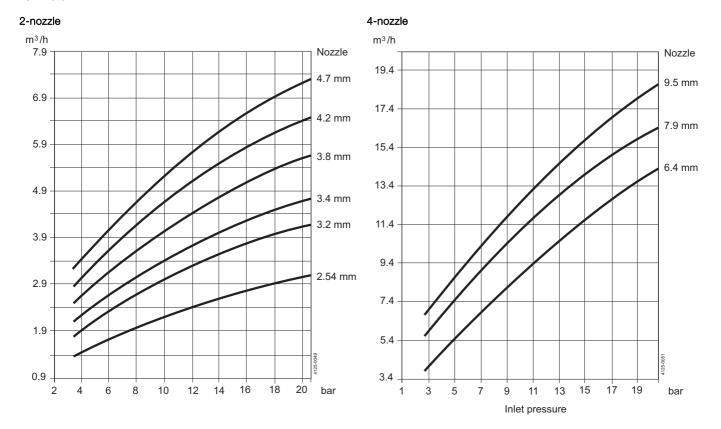
Lubricant:	Food grade
Max. throw length:	14 - 20 m
Pressure	
Working pressure:	3 - 28+ bar
Recommended pressure:	4 - 20 bar

PHYSICAL DATA	
Materials:	316L, PPS, PTFE, EPDM (FKM and FFKM available).
Temperature	
Max. working temperature:	90°C
Max. ambient temperature:	140°C
Weight:	4.5 kg
Finish	
Surface finish:	0.8 <b>µ</b> m
Connections	
Standard thread	1½" Rp (BSP) or NPT, female
Available option:	1.5" weld, 1.5" tri-clamp, 1.5" ISO 2037 slip fit, 1.5" DIN
-	R1 slip fit, 1.5" DIN R2 slip fit

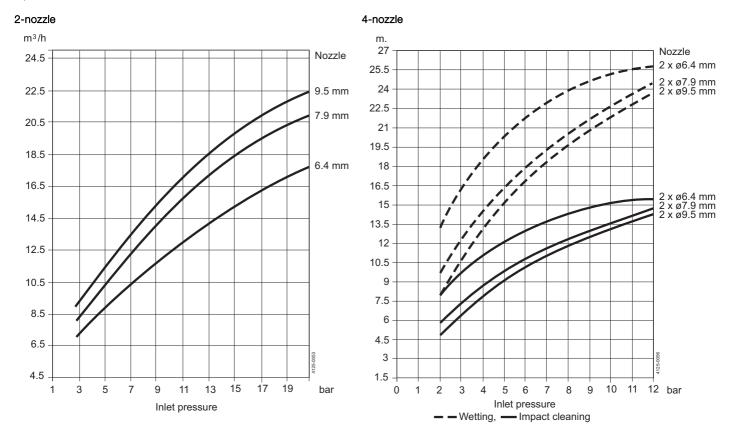
# Caution

Avoid hydraulic shock, hard and abrasive particles in the cleaning liquid, as this can cause increased wear and/or damage of internal mechanisms. In general, a filter in the supply line is recommended. Do not use for gas evacuation or air dispersion. For steaming we refer to the manual.

#### Flow Rate

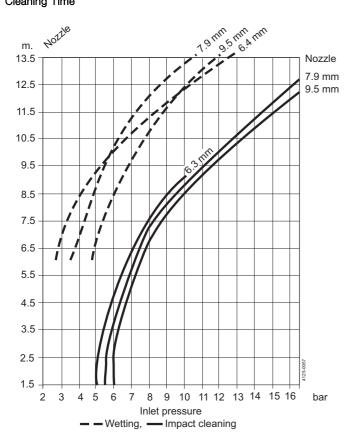


#### Impact



Custom inlets available. Contact your local Alfa Laval representative for details.

# Cleaning Time



#### Dimensions

# 

# 2-nozzle (mm)

_									
	Α	В	С	D	Е	F	G	Н	I
	272	204	175	11	Q/I	176	202	98	120

NOTE 1: 1-1/2" FNPT/2" CAMLOCK OR 1-1/2" BSP/2" CAMLOCK (option shown above)

# 4-nozzle (mm)

Α	В	С	D	E	F	G	Н	ı
272	204	175	44	94	176	202	134.47	160.35

NOTE 1: 1-1/2" FNPT/2" CAMLOCK OR 1-1/2" BSP/2" CAMLOCK (option shown above)

# Low-profile version (mm)

٨	В			E	E		П	1
Α	D		U		Г	G	П	
272	204	76	42	94	97	129	97	129

NOTE 1: 1-1/2" FNPT/ 2" CAMLOCK OR 1-1/2" BSP/2" CAMLOCK (option shown above)

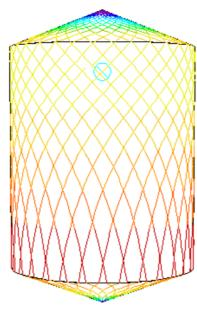
#### TRAX simulation tool

TRAX is a unique software that simulates how the Alfa Laval GJ PF performs in a specific tank or vessel. The simulation gives information on wetting intensity, pattern mesh width and cleaning jet velocity. This information is used to determine the best location of the tank cleaning device and the correct combination of flow, time, and pressure to implement.

A TRAX demo containing different cleaning simulations covering a variety of applications can be used as a reference and documentation for tank cleaning applications. The TRAX demo is free and available upon request.

# Wetting Intensity







D9.1, H14.7, 2xø7.94, time 4.25min

D9.1, H14.7, 2xø7.94, time 17min

Alfa Laval reserves the right to change specifications without prior notification.

# How to contact Alfa Laval