

# Alfa Laval M3

# Gasketed plate heat exchanger for a wide range of applications

### Introduction

Alfa Laval Industrial line is a wide product range that is used in virtually all types of industry.

Suitable for a wide range applications, this model is available with a large selection of plate and gasket types.

In addition to normal single plate configuration, this model is also available with double wall plates. Double wall plates are used as an extra precaution to avoid intermixing of fluids.

### **Applications**

- Biotech and Pharmaceutical
- Chemicals
- · Energy and Utilities
- Food and Beverages
- Home and Personal care
- HVAC and Refrigeration
- Machinery and Manufacturing
- Marine and Transportation
- Mining, Minerals and Pigments
- Pulp and Paper
- Semiconductor and Electronics
- Steel
- Water and Waste treatment


### **Benefits**

- High energy efficiency low operating cost
- Flexible configuration heat transfer area can be modified
- Easy to install compact design
- High serviceability easy to open for inspection and cleaning and easy to clean by CIP
- Access to Alfa Laval's global service network

### **Features**

Every detail is carefully designed to ensure optimal performance, maximum uptime and easy maintenance. Selection of available features, depending on configuration some features may not be applicable:

- · Glued gasket
- Clip-on gasket
- Leak chamber
- Fixed bolt head
- Key hole bolt opening
- Lifting lug
- Lining



- · Lock washer
- Tightening bolt cover

# Alfa Laval 360° Service Portfolio

Our extensive service offering ensure top performance from your Alfa Laval equipment throughout its life cycle. The Alfa Laval 360 Service Portfolio include installation services, cleaning and repair as well as spare parts, technical documentation and trouble shooting. We also offer replacement, retrofit, monitoring and much more.

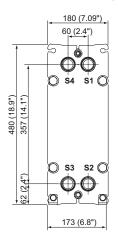
For information about our complete service offering and how to contact us - please visit www.alfalaval.com/service.

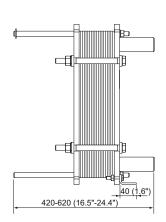
### General remarks for technical information

- The global offering presented in this leaflet may not be available for all regions
- All combinations may not be configurable

### **Dimensional drawing**

Measurements mm (inches)





The number of tightening bolts may vary depending on pressure rating.

### Technical data

| Plates | Туре                           | Free channel, mm (inches) |
|--------|--------------------------------|---------------------------|
| M3     | Single plate                   | 2.4 (0.095)               |
| М3-D   | Double wall plate              | 2.4 (0.095)               |
| М3-G   | Gemini (hygienic), Double wall | 2.4 (0.095)               |
| М3-Х   | Single plate, Diagonal flow    | 2.4 (0.095)               |

| Materials                |                             |  |  |  |
|--------------------------|-----------------------------|--|--|--|
|                          | 316/316L                    |  |  |  |
| Heat transfer plates     | C-276                       |  |  |  |
|                          | Ti, TiPd                    |  |  |  |
| Field gaskets            | NBR, EPDM, FKM              |  |  |  |
| Flange connections       | Carbon steel                |  |  |  |
| Pipe connections         | Stainless steel, titanium   |  |  |  |
| Frame and pressure plate | Carbon steel, epoxy painted |  |  |  |

Other materials may be available on request

## Operational data

| Frame, PV-code | Max. design pressure (barg/psig) | Max. design temperature (°C/°F) |
|----------------|----------------------------------|---------------------------------|
| FG, ASME       | 10.3/150                         | 177/350                         |
| FG, PED        | 16.0/232                         | 180/356                         |
| FG, PED        | 16.0/232                         | 180/356                         |

Extended pressure and temperature rating may be available on request.

### Pipe connections

| Connection type            | Connection standard |
|----------------------------|---------------------|
| Threaded port              | ISO 228 - G 1 1/4   |
| Internal parallel threaded | ISO 228 - G 1       |
| External parallel threaded | ISO 228 - G 1 1/4 B |
| External tapered threaded  | ISO 7 - R 1 1/4     |
| External tapered trileaded | 1 1/4 - 11.5 NPT    |

Other connection types may be available on request.

This document and its contents are subject to copyrights and other intellectual property rights owned by Alfa Laval Corporate AB. No part of this document may be copied, re-produced or transmitted in any form or by any means, or for any purpose, without Alfa Laval Corporate AB's prior express written permission. Information and services provided in this document are made as a benefit and service to the user, and no representations or warranties are made about the accuracy or suitability of this information and these services for any purpose. All rights are reserved.

CHE00070-2-EN-GB © Alfa Laval Corporate AB