

Alfa Laval Unique SSV Y-body

Single seat valves

Introduction

The Alfa Laval Unique SSV Y-body is a versatile, reliable pneumatic single seat valve with a single contact surface between the plug and the seat to minimize the risk of contamination. Its compact, modular and hygienic design meets the highest process demands in terms of hygiene and safety.

Built on the well-proven Alfa Laval Unique SSV platform, the Unique SSV Y-body provides uninterrupted flow and gentle handling of products that are highly viscous or contain large particles and require gentle product treatment.

Few moving parts ensure easy dismantling, high reliability and low maintenance costs. A wide range of optional features enables customization to specific process requirements.

Application

This robust single seat valve is designed for uninterrupted flow and gentle handling of products that are highly viscous or contain large particles in hygienic applications across the dairy, food, beverage, brewery and many other industries.

Benefits

- · Exceptional valve hygiene and durability
- Extended seal life due to the defined seal compression
- Enhanced product safety due to the static seal leak detection •
- Protection against full vacuum due to the double lip seal
- Gentle product handling

Standard design

The Unique SSV Y-body is available in a one-body configuration, with easy-to-configure valve bodies, plugs, actuator and clamp ring.

The valve seals are optimized for durability and long service life through a defined compression design. The actuator is connected to the valve body using a yoke and all components are assembled with a clamp ring.

The valve can also be fitted with the Alfa Laval ThinkTop V50 and V70 for sensing and control of the valve.

Using the Alfa Laval Anytime configurator, it is easy to customize to meet virtually any process requirement.

Working principle

The Alfa Laval Unique SSV Y-body is operated by means of compressed air from a remote location. The valve can be controlled using an Alfa Laval ThinkTop®.

Certificates



Authorized to carry the 3A symbol



TECHNICAL DATA

Temperature		
Temperature range:	-10°C to +140°C (EPDM)	
Pressure		
Max. product pressure:	1000 kPa (10 bar)	
Min. product pressure:	Full vacuum	
Air pressure:	500 to 700 kPa (5 - 7 bar)	

Actuator function

- Pneumatic downward movement, spring return.
- Pneumatic upward movement, spring return.
- Pneumatic upward and downward movement (A/A).

PHYSICAL DATA

Materials		
Product wetted steel parts:	1.4404 (316L)	
Other steel parts:	1.4301 (304)	
External surface finish:	Semi-bright (blasted)	
Internal surface finish:	Bright (polished), Ra < 0.8 μ m	
Product wetted seals:	EPDM	
Other seals:	NBR	
Plug seal:	TR2 (floating PTFE design)	

Options

A. Control and Indication: IndiTop, ThinkTop or ThinkTop Basic.

B. Product wetted seals in HNBR/NBR or FPM.

C. External surface finish bright.

Note!

For further details, see instruction ESE00608.

Other valves in the same basic design

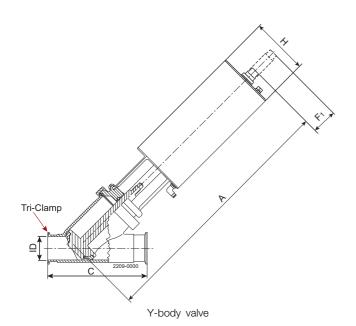
The Unique SSV valve range includes several purpose built valves. Please use the Alfa Laval Anytime configurator for full access to all models and options.

- Single seat valve.
- Reverse acting valve.
- Long stroke valve.
- Manually operated valve.
- Aseptic valve.

Semi-Maintainable actuator comes with 5 year warranty

Dimensions (mm)

	Nominal Size				
	DN/OD 51 mm	DN/OD 63.5 mm	DN/OD 76.1 mm	DN/OD 101.6 mm	
A	440	456	560	620	
С	200	235	264	321	
ID	47	60	73	97	
F ₁	50	50	67	67	
H	115	115	156	156	
Weight (kg)	8.6	11.1	18.6	27.1	



Please note!

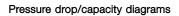
Opening/closing time will be affected by the following:

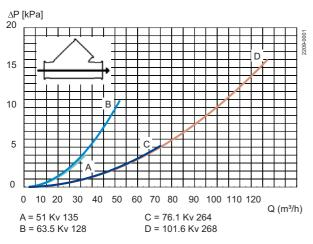
- The air supply (air pressure).
- The length and dimensions of the air hoses.
- The number of valves connected to the same air hose.Use of a single solenoid valve for serial connected air
- actuator functions.
- Product pressure.

Air Connections Compressed air:

R 1/8" (BSP). internal thread.

Air Consumption (Litres free air) for one stroke					
Size	DN/OD	DN/OD			
	51 - 63.5 mm	76.1 - 101.6 mm			
NO and NC	0.8 x air pressure [bar]	2 x air pressure [bar]			
<u>A/A</u>	1.4 x air pressure [bar]	3.9 x air pressure [bar]			





Note!

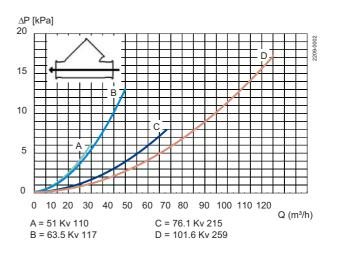
For the diagrams the following applies:

Medium: Water (20°C)

Measurement: In accordance with VDI2173

Pressure drop can also be calculated in Anytime configurator.

Pressure drop can also be calculated with the following formula: Q = Kv x $\sqrt{\Delta p}$



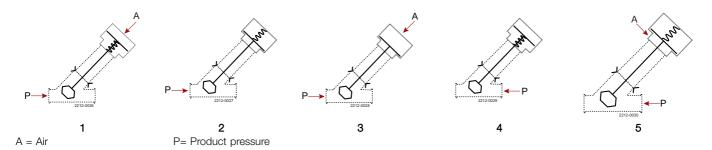
Where Q = Flow in m³/h. Kv = m³/h at a pressure drop of 1 bar (see table above). Δ p = Pressure drop in bar over the valve. Where Q = Flow in m³/h. Kv = m³/h at a pressure drop of 1 bar (see table above). Δ p = Pressure drop in bar over the valve. 2.5" shut-off valve, where Kv = 111 (See table above). Q = Kv x $\sqrt{\Delta}$ p

40 = 111 x √∆p

$$\Delta p = \left(\frac{40}{111}\right)^2 = 0.13$$
 bar

(This is approx. the same pressure drop by reading the y-axis above)

Pressure data for Unique Single Seat Valve Y-body



Tab	le 1

Actuator / Valve body combination and direction of pressure	Air pressure (bar)	Plug position	DN50 DN/OD 51 mm	Valve DN 65 DN/OD 63.5 mm	DN 80 DN/OD 76.1 mm	DN 100 DN/OD 101.6 mm
1	6	NO	4.9	2.7	3.8	2.1
2		NO	4.4	2.4	3.8	2.1
3	6	A/A	10.0	7.1	9.4	5.4

Table 2			Max	. pressure in bar	against which the	valve can open.
Actuator / Valve body	Actuator / Valve body Air		Valve size			
	7.11	Plug	DN50	DN 65	DN 80	DN 100
combination and direction	pressure	position	DN/OD	DN/OD	DN/OD	DN/OD
of pressure	(bar)	position	51 mm	63.5 mm	76.1 mm	101.6 mm
4		NO	9.2	5.1	6.5	3.7
5	6	NC	9.8	5.4	6.5	3.7

Alfa Laval reserves the right to change specifications without prior notification.